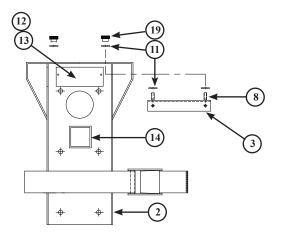
## QUIC-RELEASE® MULTIVERSAL BRACKET Model QR-MV

## To properly store your cylinder use all 4 straps.



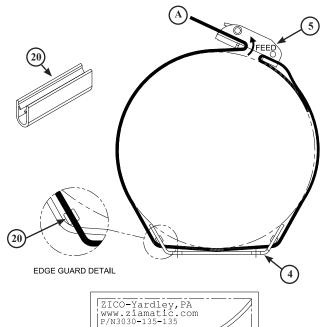
IMPORTANT:

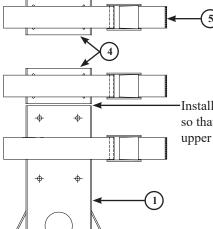
Running end of strap "A" goes underlatch and back through front of latch between retainer and thumb release.

**ZICO**<sup>®</sup>

**3030PM1** 

REV 5-16-2024





Install lower Strap Support (4) so that lower edge is against upper edge of Base Plate (1)

## Strap threading label sewn on strap, near buckle

്റ

**ITEM NO.** DESCRIPTION PART NUMBER PIECES REQUIRED Base Plate Assembly 3030-135-105 1 1 2 Retainer Assembly 1 3030-135-110 3 1 3030-000-109 Stop 4 2 Support Strap 3030-135-120 5 4 Strap & Buckle Assembly 3030-135-135 1/4" x 3/4" Hex Head Bolt 8 9010-102512 2 11 1/4" Flat Washer 9014-112500 4 2 12 #4 Drive Screw 9020-101103 13 Label "CAUTION/MODEL NO." 1 3030-135-140 Label "KKK-A-1822-F" 14 3030-000-115 1 19 1/4-20 x 3/4" Dia. Thumbnut 2 9012-352500 20 Edge Guard, 2" 8 3030-135-145

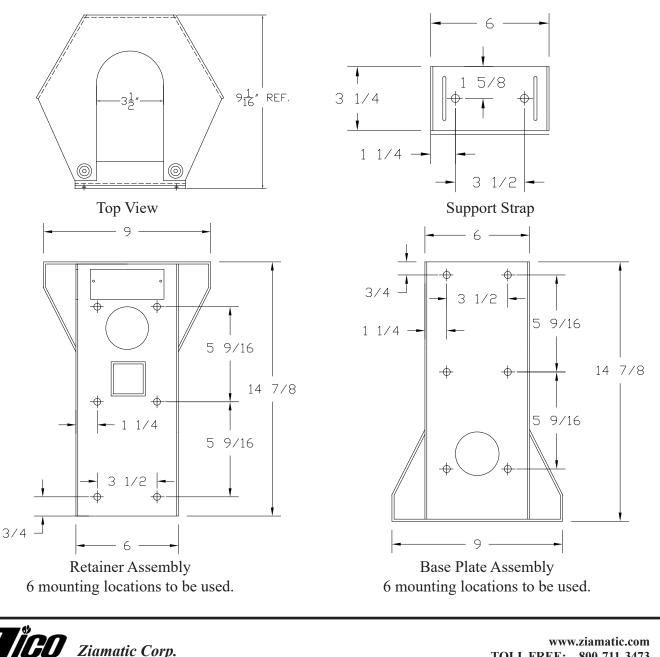
This bracket has been tested to meet SAE-J3043, AMD Standard 003 and GSA KKK-A-1822E. This should be taken into consideration when selecting the mounting location.

Mount using 5/16" Grade 8 or better hardware with washers.

Straps should be inspected often and replaced if they show signs of wear or fraying. Otherwise, they should be replaced every three(3) years to ensure adequate retension. The tag below is mounted to the retainer bracket(1) and marked with the replacement date.



3030-135-140 Model/Caution Tag with replacement date in the bottom right corner.



 Ziamatic Corp.
 TOLL FREE: 800-711-3473

 10 West College Avenue, P.O. Box 337, Yardley, PA 19067-0587 • (215) 493-3618 • FAX: (215) 493-1401

 \*ZICO is a registered trademark for fire, safety and marine products made by Ziamatic Corp.
 Copyright Ziamatic Corp. 10-99